

The School Report Reading for Non-Arabs



Demo International School

School Curriculum: British

Release Date: 17/08/2022

www.readingbenchmark.com

support@abt-assessments.com



What is Reading Benchmark Test?

R.B.T - is an online Benchmark Test for reading levels based on International Reading standards.

R.B.T - is the only measurable assessment to stand the students at the right Reading levels and measure their progress over time.

The percentage of the questions for each level based on the reading standards

	Level One Standards	Level Two Standards	Level Three Standards	Level Four Standards	Level Five Standards	Level Six Standards	Level Seven Standards	Level Eight Standards	Level Nine Standards	Level Ten Standards	Level Eleven Standards	Level Twelve Standards
Level One Assessment	60%	30%	10%									
Level Two Assessment	20%	40%	30%	10%								
Level Three Assessment	20%	20%	20%	30%	10%							
Level Four Assessment		20%	20%	20%	30%	10%						
Level Five Assessment			20%	20%	20%	30%	10%					
Level Six Assessment				20%	20%	20%	30%	10%				
Level Seven Assessment					20%	20%	20%	30%	10%			
Level Eight Assessment						20%	20%	20%	30%	10%		
Level Nine Assessment							20%	20%	20%	30%	10%	
Level Ten Assessment								20%	20%	20%	30%	10%
Level Eleven Assessment									20%	20%	20%	40%
Level Twelve Assessment										20%	20%	60%

A policy to show the transition between levels

0 – 21	22 - 40	41 - 68	69 - 91	92 – 100
In this assessment, the student has achieved well below the expected standard. For the next assessment, the student will need to move back two levels.	In this assessment, the student has achieved below the expected standard. For the next assessment, the student will need to move back one level.	In this assessment, the student has achieved the expected standard. For the next assessment, the student will remain at the same level.	In this assessment, the student has achieved above the expected standard. For the next assessment, the student will need to move up one level.	In this assessment, the student has achieved well above the expected standard. For the next assessment, the student will need to move up two levels.
	«	\leftrightarrow	>	>>

Attainment and Progress Ranges

The Expectations Reading Level – Reading attainment

	Level One	Level Two	Level Three	Level Four	Level Five	Level Six	Level Seven	Level Eight	Level Nine	Level Ten	Level Eleven	Level Twelve
1st Year of learning Arabic												
2nd Year of learning Arabic												
3rd Year of learning Arabic												
4th Year of learning Arabic												
5th Year of learning Arabic												
6th Year of learning Arabic												
7th Year of learning Arabic												
8th Year of learning Arabic												
9th Year of learning Arabic												
10th Year of learning Arabic												
11th Year of learning Arabic												
12th Year of learning Arabic												
Below Reading Exp	pected	Level	Inline	With Re	eading I	Expecte	d Level	Abo	ve Rea	ding Ex	pected	Level

Current Reading Level Vs Transition Level – Reading Progress

Transition Level Current Reading	Level One	Level Two	Level Three	Level Four	Level Five	Level Six	Level Seven	Level Eight	Level Nine	Level Ten	Level Eleven	Level Twelve
Level One												
Level Two												
Level Three												
Level Four												
Level Five												
Level Six												
Level Seven												
Level Eight												
Level Nine												
Level Ten												
Level Eleven												
Level Twelve												
Below Expected	Progr	ess	E	<mark>xpecte</mark>	d Prog	gress	Be	etter tl	han Ex	pected	l Progr	ess

Attainment - Reading for Non-Arabs

Based on the Years of learning Arabic

Years of learning Arabic	Level 1	Level 2	Level 3	Level 4	Level 5	Level 6	Level	Level 8	Level 9	Level 10	Level 11	Level 12	Total
1st Year	35	19	22	7	2								85
2nd Year	10	33	45	30	13	5							136
3rd Year	4	24	46	22	21	14		2					133
4th Year	5	10	27	50	26	5	1						124
5th Year		3	7	16	41	22	8	8	2				107
6th Year		1	4	7	17	26	32	17	8				112
7th Year	1			3	6	15	23	21	22	5	2		98
8th Year			1			3	9	13	15	20	5	3	69
9th Year					1		3	2		9	8	5	32
10th Year													0
11th Year													0
12th Year													0

Based on the Grades

#	Grade 1	Grade 2	Grade 3	Grade 4	Grade 5	Grade 6	Grade 7	Grade 8	Grade 9	Grade 10	Grade 11	Grade 12	Total
Below	0 =0%	4 =4.7%	17 =16.3%	37 =33.3%	25 =21.7%	19 =14.1%	28 =18.9%	29 =24%	20 =21.1%	0 =0%	0 =0%	0 =0%	179
Inline		23 =26.7%	36 =34.6%	43 =38.7%	39 =33.9%	38 =28.1%	35 =23.6%	30 =24.8%	27 =28.4%				271
Above	0 =0%	59 =68.6%	51 =49%	31 =27.9%	51 =44.3%	78 =57.8%	85 =57.4%	62 =51.2%	48 =50.5%	1 =100%	0 =0%	0 =0%	466
Total	0	86	104	111	115	135	148	121	95	1	0	0	916

Attainment Based on the Grades and the Years of learning Arabic together (Non-Arabs)

Grade 2	1st Year	2nd Year	3rd Year	4th Year	5th Year	6th Year	7th Year	8th Year	9th Year	10th Year	11th Year	12th Year	Total
Below		4 =4.8%											4
Inline		23 =27.7%											23
Above	2 =100%	56 =67.5%											58
Total	2	83											85
C 4. 3	1-4-1/	2-47	2-4 //	Ath Vanu	Fall Value	C4b V	74h V	Oth V	Oth Vari	104b V	114h V	124b V	T-4-1
Grade 3	1st Year	2nd Year	3rd Year	4th Year	5th Year	6th Year	7th Year	8th Year	9th Year	10th Year	11th Year	12th Year	Total
Below	6 =42.9%	2 =18.2%	17 =21.8% 28 =35.9%										17
Inline			33 =42.3%										36
Above	8 =57.1%	9 =81.8%											50
Total	14	11	78										103
Grade 4	1st Year	2nd Year	3rd Year	4th Year	5th Year	6th Year	7th Year	8th Year	9th Year	10th Year	11th Year	12th Year	Total
Below			3 =33.3%	34 =40.5%									37
Inline		3 =42.9%	5 =55.6%	31 = 36.9%									43
Above	6 =60%	4 =57.1%	1 =11.1%	19 =22.6%									30
Total	10	7	9	84									110
Grade 5	1st Year	2nd Year	3rd Year	4th Year	5th Year	6th Year	7th Year	8th Vear	9th Year	10th Year	11th Year	12th Year	Total
Below		1=20%	3 = 20%	3 = 20%	18 =25.4%								25
Below	1=12.5%	1=20% 1=20%	3 = 20% 4 = 26.7%	3 = 20% 7 = 46.7%	18 =25.4% 26 =36.6%								25 39
Inline	1 =12.5% 7 =87.5%												39
Inline Above		1=20%	4 =26.7%	7 =46.7% 5 =33.3%	26 =36.6%								
Inline	7 =87.5%	1=20% 3=60%	4 =26.7% 8 =53.3%	7=46.7%	26 =36.6% 27 =38%								39 50
Inline Above	7 =87.5%	1=20% 3=60%	4 =26.7% 8 =53.3%	7 =46.7% 5 =33.3%	26 =36.6% 27 =38%	6th Year	7th Year	8th Year	9th Year	10th Year	11th Year	12th Year	39 50
Inline Above Total	7=87.5%	1=20% 3=60% 5 2nd Year	4 = 26.7% 8 = 53.3% 15 3rd Year 2 = 22.2%	7 =46.7% 5 =33.3% 15 4th Year 1 =10%	26 =36.6% 27 =38% 71 5th Year 3 =21.4%	13 =19.7%			9th Year	10th Year	11th Year	12th Year	39 50 114
Inline Above Total Grade 6	7=87.5%	1=20% 3=60% 5 2nd Year 1=16.7%	4 = 26.7% 8 = 53.3% 15 3rd Year	7 =46.7% 5 =33.3% 15 4th Year 1 =10%	26 = 36.6% 27 = 38% 71 5th Year 3 = 21.4% 6 = 42.9%	13 =19.7% 15 =22.7%	2 =40%		9th Year	10th Year	11th Year	12th Year	39 50 114 Total
Inline Above Total Grade 6 Below	7 = 87.5% 8 1st Year	1=20% 3=60% 5 2nd Year	4 = 26.7% 8 = 53.3% 15 3rd Year 2 = 22.2% 3 = 33.3% 4 = 44.4%	7 =46.7% 5 =33.3% 15 4th Year 1 =10%	26 =36.6% 27 =38% 71 5th Year 3 =21.4%	13 =19.7%	2 =40% 3 =60%		9th Year	10th Year	11th Year	12th Year	39 50 114 Total 19
Inline Above Total Grade 6 Below Inline	7 = 87.5% 8 1st Year 3 = 50%	1=20% 3=60% 5 2nd Year 1=16.7%	4 = 26.7% 8 = 53.3% 15 3rd Year 2 = 22.2% 3 = 33.3%	7 = 46.7% 5 = 33.3% 15 4th Year 1 = 10% 7 = 70%	26 = 36.6% 27 = 38% 71 5th Year 3 = 21.4% 6 = 42.9%	13 =19.7% 15 =22.7%	2 =40%	1=33.3%	9th Year	10th Year	11th Year	12th Year	39 50 114 Total 19 38
Inline Above Total Grade 6 Below Inline Above	7 = 87.5% 8 1st Year 3 = 50% 3 = 50%	1=20% 3=60% 5 2nd Year 1=16.7% 5=83.3%	4 = 26.7% 8 = 53.3% 15 3rd Year 2 = 22.2% 3 = 33.3% 4 = 44.4%	7 = 46.7% 5 = 33.3% 15 4th Year 1 = 10% 7 = 70% 2 = 20%	26 = 36.6% 27 = 38% 71 5th Year 3 = 21.4% 6 = 42.9% 5 = 35.7%	13 =19.7% 15 =22.7% 38 =57.6%	2 =40% 3 =60%	1=33.3% 2=66.7%		10th Year		12th Year	39 50 114 Total 19 38 62
Inline Above Total Grade 6 Below Inline Above Total	7 = 87.5% 8 1st Year 3 = 50% 3 = 50% 6	1=20% 3=60% 5 2nd Year 1=16.7% 5=83.3% 6	4 = 26.7% 8 = 53.3% 15 3rd Year 2 = 22.2% 3 = 33.3% 4 = 44.4% 9	7 =46.7% 5 =33.3% 15 4th Year 1 =10% 7 =70% 2 =20% 10	26 = 36.6% 27 = 38% 71 5th Year 3 = 21.4% 6 = 42.9% 5 = 35.7% 14	13 =19.7% 15 =22.7% 38 =57.6% 66	2 = 40% 3 = 60% 5	1=33.3% 2=66.7% 3					39 50 114 Total 19 38 62 119
Inline Above Total Grade 6 Below Inline Above Total Grade 7	7 = 87.5% 8 1st Year 3 = 50% 3 = 50% 6	1=20% 3=60% 5 2nd Year 1=16.7% 5=83.3% 6	4 = 26.7% 8 = 53.3% 15 3rd Year 2 = 22.2% 3 = 33.3% 4 = 44.4% 9	7 = 46.7% 5 = 33.3% 15 4th Year 1 = 10% 7 = 70% 2 = 20% 10 4th Year	26 = 36.6% 27 = 38% 71 5th Year 3 = 21.4% 6 = 42.9% 5 = 35.7% 14	13 =19.7% 15 =22.7% 38 =57.6% 66 6th Year	2 =40% 3 =60% 5 7th Year	1=33.3% 2=66.7% 3					39 50 114 Total 19 38 62 119
Inline Above Total Grade 6 Below Inline Above Total Grade 7 Below	7 = 87.5% 8 1st Year 3 = 50% 6 1st Year	1=20% 3=60% 5 2nd Year 1=16.7% 5=83.3% 6 2nd Year 2=22.2% 1=11.1%	4 = 26.7% 8 = 53.3% 15 3rd Year 2 = 22.2% 3 = 33.3% 4 = 44.4% 9 3rd Year 2 = 18.2%	7 = 46.7% 5 = 33.3% 15 4th Year 1 = 10% 7 = 70% 2 = 20% 10 4th Year	26 = 36.6% 27 = 38% 71 5th Year 3 = 21.4% 6 = 42.9% 14 5th Year 1 = 14.3%	13 = 19.7% 15 = 22.7% 38 = 57.6% 66 6th Year 6 = 20.7%	2 = 40% 3 = 60% 5 7th Year 15 = 22.4%	1=33.3% 2=66.7% 3	9th Year				39 50 114 Total 19 38 62 119 Total 28

Attainment Based on the Grades and the Years of learning Arabic together (Non-Arabs)

Grade 8	1st Year	2nd Year	3rd Year	4th Year	5th Year	6th Year	7th Year	8th Year	9th Year	10th Year	11th Year	12th Year	Total
Below		1=14.3%			4=36.4%	6 =66.7%	8 =47.1%	10 =18.9%					29
Inline					3 =27.3%	2 =22.2%	2 =11.8%	10 =18.9%					30
Above	7 =50%	6 =85.7%	2 =40%	2 =40%	4=36.4%	1 =11.1%	7 =41.2%	33 =62.3%					62
Total	14	7	5	5	11	9	17	53					121

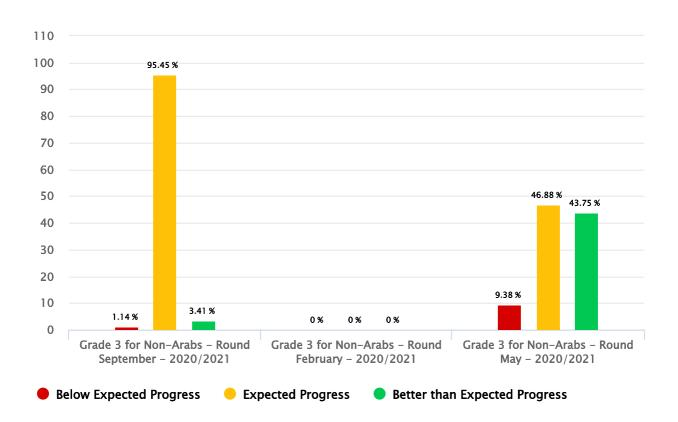
Grade 9	1st Year	2nd Year	3rd Year	4th Year	5th Year	6th Year	7th Year	8th Year	9th Year	10th Year	11th Year	12th Year	Total
Below		2 =25%	1=16.7%	3 =50%		4 =50%	2 =22.2%	2 =18.2%	6 =19.4%				20
Inline	8 =66.7%	2 =25%	2 =33.3%	2 =33.3%	3 =75%	1=12.5%	4 =44.4%	2 =18.2%	3 =9.7%				27
Above	4 =33.3%	4 =50%	3 =50%	1=16.7%	1=25%	3 =37.5%	3 =33.3%	7 =63.6%	22 =71%				48
Total	12	8	6	6	4	8	9	11	31				95

Grade 10	1st Year	2nd Year	3rd Year	4th Year	5th Year	6th Year	7th Year	8th Year	9th Year	10th Year	11th Year	12th Year	Total
Below													
Inline													
Above								1=100%					1
Total								1					1

Grade 3 for Non-Arabs - 2020/2021 Reading Progress

Round	Below Expected Progress	Expected Progress	Better than Expected Progress	Total
September	1 Student	84 Student	3 Student	88
May	9 Student	45 Student	42 Student	96

Round	Below Expected Progress	Expected Progress	Better than Expected Progress	The Judgement
September	1.1 %	95.5 %	3.4 %	Acceptable
May	9.4 %	46.9 %	43.8 %	Acceptable

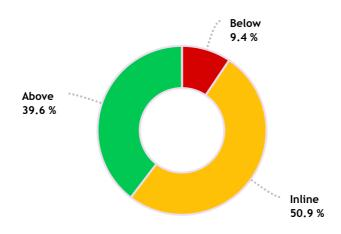


Grade 3 for Non-Arabs - 2020/2021 Reading Progress

الذكور - Boys

Round	Below Expected Progress	Expected Progress	Better than Expected Progress	Total
September	1 Student	46 Student	0 Student	47
May	5 Student	27 Student	21 Student	53

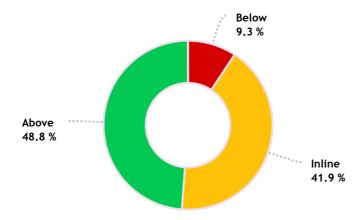
الذكور - Boys



الإناث - Girls

Round	Below Expected Progress	Expected Progress	Better than Expected Progress	Total
September	0 Student	38 Student	3 Student	41
May	4 Student	18 Student	21 Student	43

الإناث - Girls



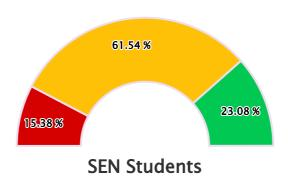
Grade 3 for Non-Arabs - 2020/2021 Reading Progress

Local Students

Round Below Expected Progress Expected Progress Better than Expected Progress Total

__o%___ Local Students

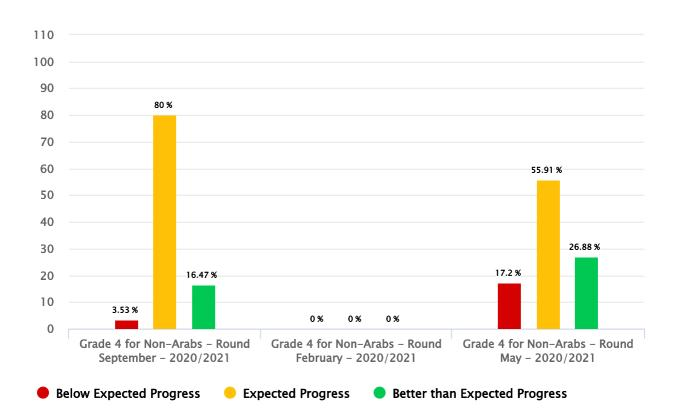
Round	Below Expected Progress	Expected Progress	Better than Expected Progress	Total
September	0 Student	12 Student	0 Student	12
May	2 Student	8 Student	3 Student	13



Grade 4 for Non-Arabs - 2020/2021 Reading Progress

Round	Below Expected Progress	Expected Progress	Better than Expected Progress	Total
September	3 Student	68 Student	14 Student	85
May	16 Student	52 Student	25 Student	93

Round	Below Expected Progress	Expected Progress	Better than Expected Progress	The Judgement
September	3.5 %	80 %	16.5 %	Acceptable
May	17.2 %	55.9 %	26.9 %	Acceptable

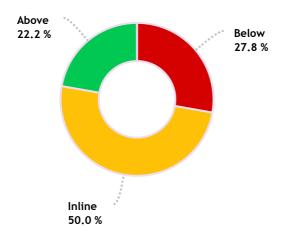


Grade 4 for Non-Arabs - 2020/2021 Reading Progress

الذكور - Boys

Round	Below Expected Progress	Expected Progress	Better than Expected Progress	Total
September	0 Student	25 Student	8 Student	33
May	10 Student	18 Student	8 Student	36

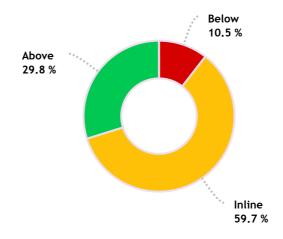
الذكور - Boys



الإناث - Girls

Round	Below Expected Progress	Expected Progress	Better than Expected Progress	Total
September	3 Student	43 Student	6 Student	52
May	6 Student	34 Student	17 Student	57

الإناث - Girls



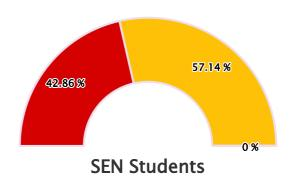
Grade 4 for Non-Arabs - 2020/2021 Reading Progress

Local Students

Round Below Expected Progress Expected Progress Better than Expected Progress Total

__0% ___ Local Students

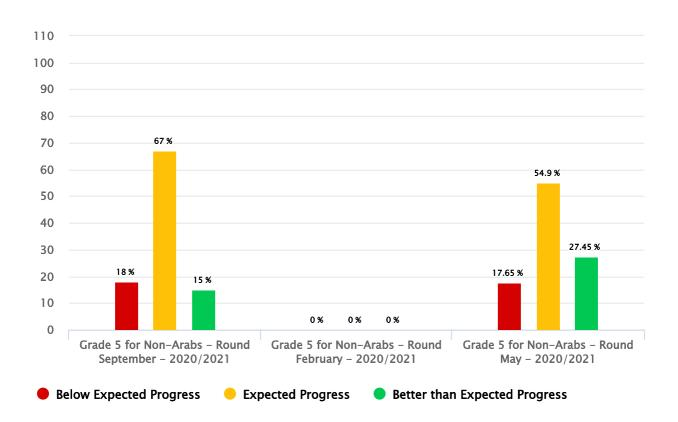
Round	Below Expected Progress	Expected Progress	Better than Expected Progress	Total
September	0 Student	6 Student	0 Student	6
May	3 Student	4 Student	0 Student	7



Grade 5 for Non-Arabs - 2020/2021 Reading Progress

Round	Below Expected Progress	Expected Progress	Better than Expected Progress	Total
September	18 Student	67 Student	15 Student	100
May	18 Student	56 Student	28 Student	102

Round	Below Expected Progress	Expected Progress	Better than Expected Progress	The Judgement
September	18 %	67 %	15 %	Acceptable
May	17.6 %	54.9 %	27.5 %	Acceptable

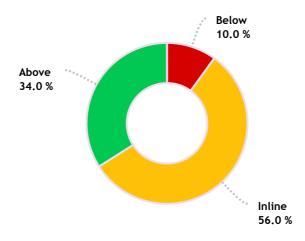


Grade 5 for Non-Arabs - 2020/2021 Reading Progress

الذكور - Boys

Round	Below Expected Progress	Expected Progress	Better than Expected Progress	Total
September	9 Student	32 Student	7 Student	48
May	5 Student	28 Student	17 Student	50

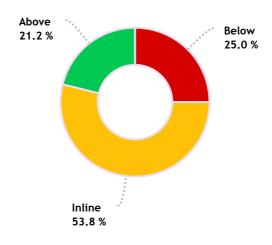
الذكور - Boys



الإناث - Girls

Round	Below Expected Progress	Expected Progress	Better than Expected Progress	Total
September	9 Student	35 Student	8 Student	52
May	13 Student	28 Student	11 Student	52

الإناث - Girls



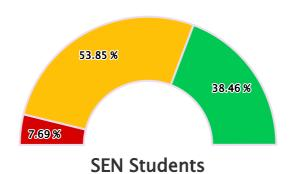
Grade 5 for Non-Arabs - 2020/2021 Reading Progress

Local Students

Round Below Expected Progress Expected Progress Better than Expected Progress Total

o% Local Students

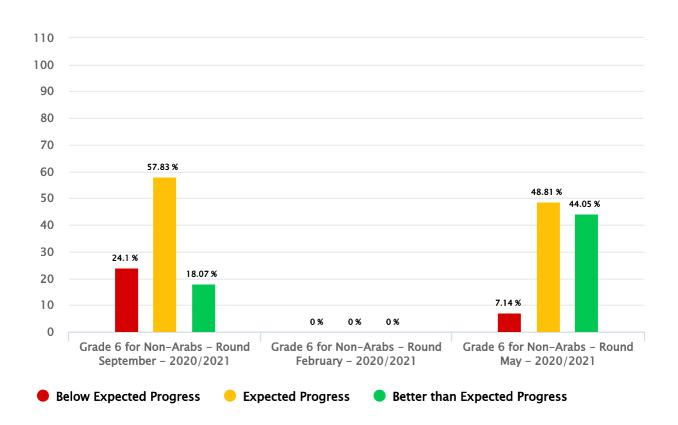
Round	Below Expected Progress	Expected Progress	Better than Expected Progress	Total
September	2 Student	10 Student	1 Student	13
May	1 Student	7 Student	5 Student	13



Grade 6 for Non-Arabs - 2020/2021 Reading Progress

Round	Below Expected Progress	Expected Progress	Better than Expected Progress	Total
September	20 Student	48 Student	15 Student	83
May	6 Student	41 Student	37 Student	84

Round	Below Expected Progress	Expected Progress	Better than Expected Progress	The Judgement
September	24.1%	57.8 %	18.1 %	Acceptable
May	7.1 %	48.8 %	44 %	Acceptable

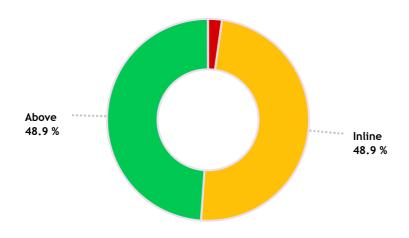


Grade 6 for Non-Arabs - 2020/2021 Reading Progress

الذكور - Boys

Round	Below Expected Progress	Expected Progress	Better than Expected Progress	Total
September	14 Student	21 Student	9 Student	44
May	1 Student	22 Student	22 Student	45

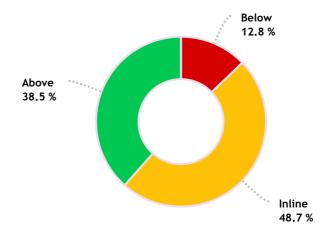
الذكور - Boys



الإناث - Girls

Round	Below Expected Progress	Expected Progress	Better than Expected Progress	Total
September	6 Student	27 Student	6 Student	39
May	5 Student	19 Student	15 Student	39

الإناث - Girls



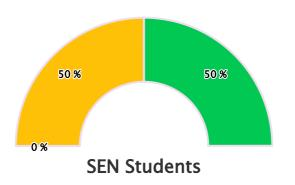
Grade 6 for Non-Arabs - 2020/2021 Reading Progress

Local Students

Round Below Expected Progress Expected Progress Better than Expected Progress Total

o% Local Students

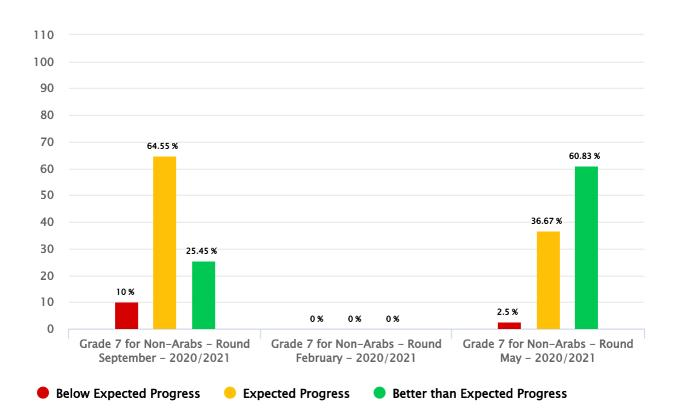
Round	Below Expected Progress	Expected Progress	Better than Expected Progress	Total
September	1 Student	3 Student	0 Student	4
May	0 Student	2 Student	2 Student	4



Grade 7 for Non-Arabs - 2020/2021 Reading Progress

Round	Below Expected Progress	Expected Progress	Better than Expected Progress	Total
September	11 Student	71 Student	28 Student	110
May	3 Student	44 Student	73 Student	120

Round	Below Expected Progress	Expected Progress	Better than Expected Progress	The Judgement
September	10 %	64.5 %	25.5 %	Acceptable
May	2.5 %	36.7 %	60.8 %	Good

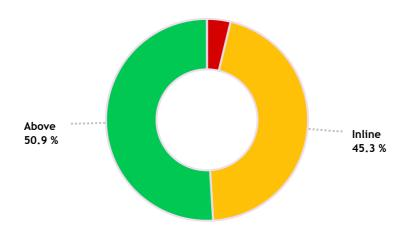


Grade 7 for Non-Arabs - 2020/2021 Reading Progress

الذكور - Boys

Round	Below Expected Progress	Expected Progress	Better than Expected Progress	Total
September	5 Student	31 Student	13 Student	49
May	2 Student	24 Student	27 Student	53

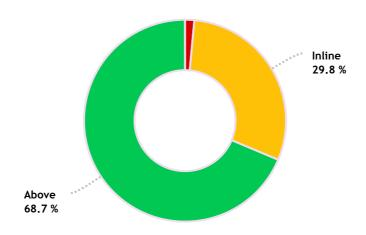
الذكور - Boys



الإناث - Girls

Round	Below Expected Progress	Expected Progress	Better than Expected Progress	Total
September	6 Student	40 Student	15 Student	61
May	1Student	20 Student	46 Student	67

الإناث - Girls



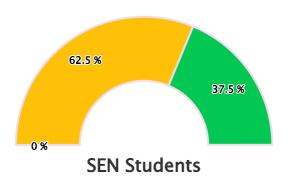
Grade 7 for Non-Arabs - 2020/2021 Reading Progress

Local Students

Round Below Expected Progress Expected Progress Better than Expected Progress Total

o% Local Students

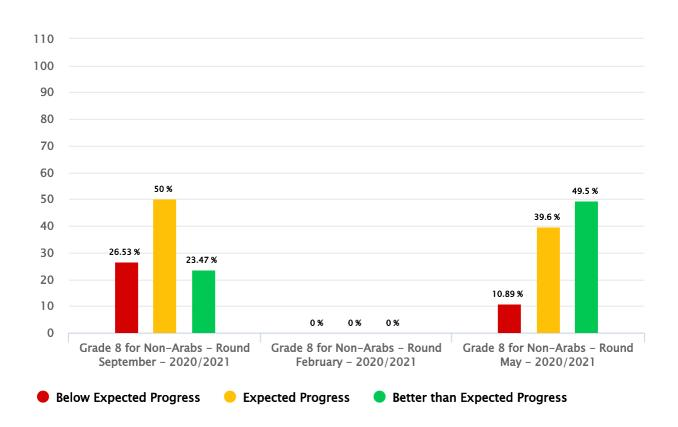
Round	Below Expected Progress	Expected Progress	Better than Expected Progress	Total
September	0 Student	6 Student	2 Student	8
May	0 Student	5 Student	3 Student	8



Grade 8 for Non-Arabs - 2020/2021 Reading Progress

Round	Below Expected Progress	Expected Progress	Better than Expected Progress	Total
September	26 Student	49 Student	23 Student	98
May	11 Student	40 Student	50 Student	101

Round	Below Expected Progress	Expected Progress	Better than Expected Progress	The Judgement
September	26.5 %	50 %	23.5 %	Weak
May	10.9 %	39.6 %	49.5 %	Acceptable

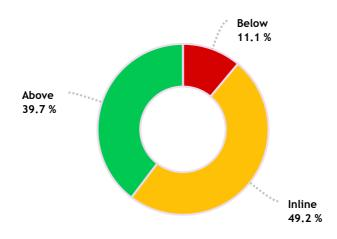


Grade 8 for Non-Arabs - 2020/2021 Reading Progress

الذكور - Boys

Round	Below Expected Progress	Expected Progress	Better than Expected Progress	Total
September	15 Student	33 Student	12 Student	60
May	7 Student	31 Student	25 Student	63

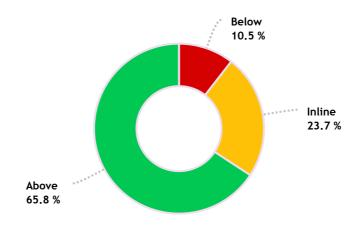
الذكور - Boys



الإناث - Girls

Round	Below Expected Progress	Expected Progress	Better than Expected Progress	Total
September	11 Student	16 Student	11 Student	38
May	4 Student	9 Student	25 Student	38

الإناث - Girls



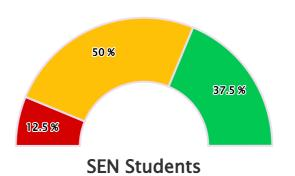
Grade 8 for Non-Arabs - 2020/2021 Reading Progress

Local Students

Round Below Expected Progress Expected Progress Better than Expected Progress Total

o% Local Students

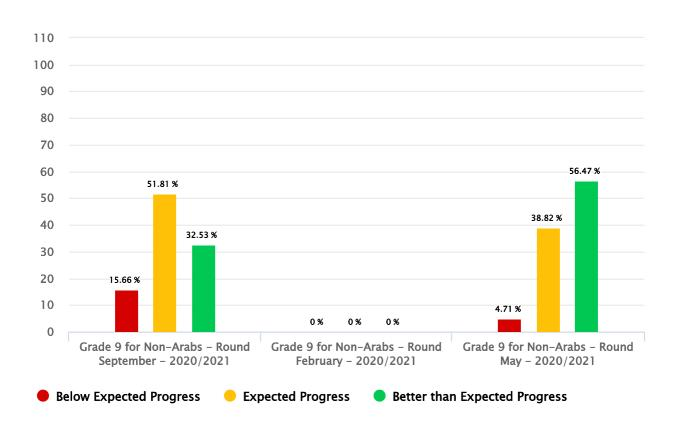
Round	Below Expected Progress	Expected Progress	Better than Expected Progress	Total
September	2 Student	6 Student	0 Student	8
May	1 Student	4 Student	3 Student	8



Grade 9 for Non-Arabs - 2020/2021 Reading Progress

Round	Below Expected Progress	Expected Progress	Better than Expected Progress	Total
September	13 Student	43 Student	27 Student	83
May	4 Student	33 Student	48 Student	85

Round	Below Expected Progress	Expected Progress	Better than Expected Progress	The Judgement
September	15.7 %	51.8 %	32.5 %	Acceptable
May	4.7 %	38.8 %	56.5 %	Good

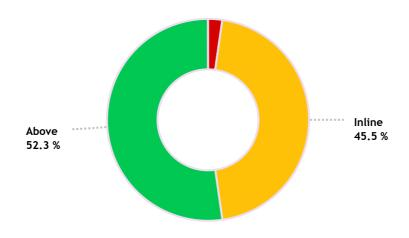


Grade 9 for Non-Arabs - 2020/2021 Reading Progress

الذكور - Boys

Round	Below Expected Progress	Expected Progress	Better than Expected Progress	Total
September	9 Student	22 Student	13 Student	44
May	1 Student	20 Student	23 Student	44

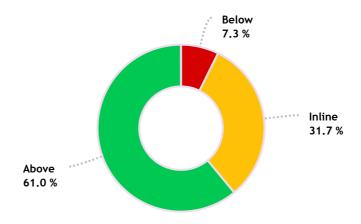
الذكور - Boys



الإناث - Girls

Round	Below Expected Progress	Expected Progress	Better than Expected Progress	Total
September	4 Student	21 Student	14 Student	39
May	3 Student	13 Student	25 Student	41

الإناث - Girls



Grade 9 for Non-Arabs - 2020/2021 Reading Progress

Local Students

Round Below Expected Progress Expected Progress Better than Expected Progress Total

o% Local Students

Round	Below Expected Progress	Expected Progress	Better than Expected Progress	Total
September	5 Student	6 Student	0 Student	11
May	0 Student	5 Student	6 Student	11

